

LifeFit Group MidCo GmbH

Group quarterly interim unaudited report

Q2/FY2021 report

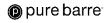
as of and for the interim period started 1 November 2020 ended 30 April 2021

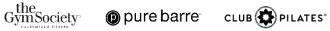












CONTENT

1 Key Figures / Financial Summary	4
2 Management Commentary	€
2.1 Business overview and strategy	€
2.2 Current market situation	7
2.3 Business development / Financial performance of the period	8
2.4 Ownership and funding	<u>9</u>
2.5 Significant events after reporting period	10
2.6 Outlook	10
2.7 Other information	11
3 Condensed Consolidated Financial Statements	12
3.1 Condensed Consolidated Statement of Comprehensive Income	12
3.2 Condensed Consolidated Balance Sheet	13
3.3 Condensed Consolidated Cash Flow Statement	14
3.4 Condensed Consolidated Statement of changes in Equity	14
3.5 Explanatory Notes to the Condensed Consolidated Interim Financial Statements	15
3.5.1 General information	15
3.5.2 Basis of preparation and changes to the Group's accounting policies	15
3.5.2.1 Basis of preparation	15
3.5.2.2 Basis of consolidation and consolidated companies	15
3.5.2.3 Going concern	16
3.5.3 Results for the year	16
3.5.3.1 Revenue	16
3.5.3.2 Personnel expenses	17
3.5.3.3 Amortization, depreciation and impairment charges of intangible assets, property, and equipment and right-of-use-assets	•
3.5.3.4 Finance costs	17
3.5.4 Balance Sheet	18
3.5.4.1 Intangible assets	18
3.5.4.2 Property, plant and equipment	19
3.5.4.3 Right-of-use- assets	19
3.5.4.4 Cash and short-term deposits	19
3.5.4.5 Equity	20
3.5.4.6 Borrowings	20
3.5.4.7 Shareholder debt	22













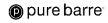
3.5.4.8 Leases	23
3 5 5 Financial risk management objectives and policies	26











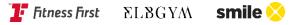


1 Key Figures / Financial Summary

	ı	Apr-21 LTM		c	2/FY2021		Q2/FY2021 REPORTED
		·p· = · = · · · ·					
	AC	Impact of	AC	AC	Impact	AC	AC
EURm	pre IFRS16	IFRS16	under IFRS16	pre IFRS16	IFRS16	under IFRS16	IFRS16
KPIs							
# of Clubs ¹	75			75			
Members ['000]	179.9			179.9			
Joiner Yield [EUR]	51.7			72.0			
ARPM [EUR]	36.6			26.7			
Retention % (annualised)	65.0			65.0			
Profit/Loss							
Revenue	92.5			15.1			15.1
EBITDA ²	7.0	24.0	30.9	-1.8	6.2	4.4	3.7
- Adjustments	1.5			0.5			
Adjusted EBITDA	8.5			-1.3			
Depreciation & amortisation	-13.5	-21.8	-35.3	-3.7	-5.3	-9.0	-9.0
Exceptionals/One-off charges	-2.5			-0.7			
Operating Profit/Loss	-9.1		-6.9	-6.2		-5.3	-5.3
Total Finance costs	-7.1	-8.5	-15.6	-1.6	-2.1	-3.7	-3.7
Total Tax	1.1			0.1			0.1
Net Profit/Loss	-15.1		-21.5	-7.7		-8.9	-8.9
Cash Flow							
EBITDA ²	7.0			-1.8			
Working capital	1.2			2.4			
Exceptionals & provisions	-2.4			-0.8			
Interest paid	-3.3			-0.8			
Tax	0.1			0.0			
OPERATING CASH FLOW	2.6			-1.1	4.1	3.0	3.0
Cash flow from investing activities	-15.5			-1.2	0.0	-1.2	-1.2
FREE CASH FLOW	-12.9			-2.3		1.8	1.8
Cash flow from financing activities	-2.8			-1.0	-4.1	-5.1	-5.1
NET CASH FLOW	-15.7			-3.3		-3.3	-3.3

Notes

For the reason for using pro forma information we refer to section 2.3. Pro forma considers the period of 12 months from May 1, 2020 to Apr 30, 2021 and the business activities of all group companies regardless of the acquisition date.



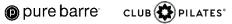












¹ excluding franchise clubs

² exluding exceptionals/one-off charges

		Apr-21 LTI	М		Q2/FY2021			
EURm	LifeFit Group	Fitness First	elbgym	smileX	LifeFit Group	Fitness First	elbgym	smileX
KPIs								
# of Clubs1	75	58	4	13	75	58	4	13
Members ['000]	179.9	148.9	4.3	26.7	179.9	148.9	4.3	26.7
Joiner Yield [EUR]	51.7	55.2	71.7	30.7	72.0	79.0	70.2	30.3
ARPM [EUR]	36.6	37.1	48.9	32.0	26.7	26.2	30.0	28.7
Retention % (annualised)	65.0	64.0	61.7	71.4	65.0	64.0	61.7	71.4
Profit/Loss								
Revenue	92.5	79.0	2.3	11.2	15.1	12.2	0.4	2.4
EBITDA ²	7.0	2.6	0.1	4.3	-1.8	-2.7	-0.1	1.0
- Adjustments	1.5	1.5	0.0	0.0	0.5	0.5	0.0	0.0
Adjusted EBITDA	8.5	4.1	0.1	4.3	-1.3	-2.2	-0.1	1.0
Depreciation & amortisation	-13.5	-10.8	-0.2	-2.5	-3.7	-3.0	-0.1	-0.6
Exceptionals/One-off charges	-2.5	-2.5	0.0	0.0	-0.7	-0.7	0.0	0.0
Operating Profit/Loss	-9.1	-10.7	-0.2	1.8	-6.2	-6.4	-0.2	0.4
Total Finance costs	-7.1	-7.1	0.0	0.0	-1.6	-1.5	0.0	0.0
Total Tax	1.1	0.3	0.0	0.8	0.1	0.0	0.0	0.1
Net Profit/Loss	-15.1	-17.5	-0.2	2.6	-7.7	-7.9	-0.2	0.5
Cash Flow								
EBITDA ²	7.0	2.6	0.1	4.3	-1.8	-2.7	-0.1	1.0
Working capital	1.2	0.3	0.1	0.9	2.4	2.0	0.1	0.4
Exceptionals & provisions	-2.4	-2.3	0.0	0.0	-0.8	-0.8	0.0	0.0
Interest paid	-3.3	-3.3	0.0	0.0	-0.8	-0.8	0.0	0.0
Tax	0.1	0.0	0.0	0.1	0.0	0.0	0.0	0.0
OPERATING CASH FLOW	2.6	-2.8	0.1	5.3	-1.1	-2.4	-0.1	1.4
Cash flow from investing activities	-15.5	-14.6	-0.4	-0.4	-1.2	-1.2	-0.1	0.0
FREE CASH FLOW	-12.9	-17.4	-0.3	4.8	-2.3	-3.6	-0.1	1.4
Cash flow from financing activities	-2.8	-2.3	-0.2	-0.4	-1.0	-0.9	0.0	-0.1
NET CASH FLOW	-15.7	-19.6	-0.5	4.5	-3.3	-4.5	-0.2	1.3

Notes



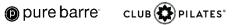












¹ excluding franchise clubs 2 exluding exceptionals/one-off charges

2 Management Commentary

2.1 Business overview and strategy

LifeFit Group ("LFG") with its different brands owns market leading positions with high barriers to entry. LFG is among the leading fitness offering operators in Germany, with a portfolio of brands that are market leaders in their respective segments and regions. The Group operates a subscription-based business model which results in high customer stickiness and revenue visibility; the average member stays with the Group for more than 4 years. The multi-brand portfolio creates operational flexibility and allows for club rebranding to react to e.g. changes in customer preference.

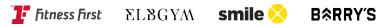
Currently LFG is operating seven brands:

- i. The group is built around Fitness First Germany ("FFG") which constitutes the core of operations with its 52 clubs
- ii. Hamburg-based premium brand Elbgym with 7 clubs (thereof 1 conversion and 3 franchise) was acquired in December 2018 as a first step in developing the Group's multi-brand offering
- iii. Value operator smile X with 28 clubs (of which 6 conversions and 9 franchises) is representing LFG's strategic move into the mid-range segment
- iv. LFG has an exclusive master franchise agreement with US-based boutique chain Barry's Bootcamp to run clubs in Germany and Austria; Germany's first Barry's opened in Jun 21 in Frankfurt, the second one in Berlin is ready to be opened within the next months, with a total potential of up to 12 clubs
- v. For the Dutch based The Gym Society a first sight opened in July 2020 in Cologne
- vi. In November 2019 LFG and Xponential Fitness, USA, set up a strategic cooperation within a joint venture in order to set up selected boutique fitness concept in Germany with the brands Club Pilates and Pure Barre

LFG is headed by Martin Seibold, who was appointed CEO in 2017 after he successfully repositioned Fitness First UK from 2011 to 2016, subsequently driving its sale to DW Sports.

The Group is present in all major German cities, including Berlin, Munich, Frankfurt, Hamburg and Cologne; its long-term leases in prime inner city locations act as a significant barrier to entry for competitors. Through a number of targeted measures, the new management has been able to increase retention rates from 68% in FY17 to 73% in FY19 (best in class levels in the industry being approximately 70%); new joiner yield has been lifted by 9% over the same period and another 8% the year after. Following the acquisitions of smile X and after the first covid-19 related lockdown, the Group pre-covid had around 250,000 members across more than 80 clubs.

The group's strategy is to continue organic expansion with high returns on capital, as well as driving the operational and financial performance of its existing gym estate.















2.2 Current market situation

Following a total of 10 years economic growth for the German economy, the longest growth phase in the history of post-reunified Germany, both the global and the German economic output fell drastically in 2020, primarily driven by the COVID-19 economic crisis.


According to the last industry study of German fitness market (Deloitte "The German fitness market", 16th edition), by the end of last year, average annual growth in revenue stood at 3.2% and average growth in memberships at 5.1% over the last five years.

The German fitness market has grown at a 3.2% CAGR since 2014 until 2018, driven by chains and studios at the expense of the large base of independent operators. The growth within the studio category is driven by a shift in preference towards varied, specialized fitness experiences (e.g. cycling, boxing, yoga). Fitness chains have experienced strong growth in recent years due to increased consolidation among centers and consumers seeking out established chains with a reputable brand. Independent operators have struggled to match the larger chains' value proposition and have thus seen their base erode. This development continued in 2019.

The German fitness market is the largest in Europe and has grown in line with other markets, following a global health and wellness trend. Despite increasing by nearly half since 2010, fitness center penetration (# of centers/population) in Germany remains low compared to other developed markets such as the UK and Scandinavia. New concept and center development, persistent interest in health and wellness and social media provide a strong basis for further growth.

Once the COVID-19 health crisis reached Germany, the entire fitness, leisure and cultural industry experienced a bitter setback. Globally this crisis raises severe social and economic challenges. In order to mitigate the health risks by the Corona-virus and to avoid a collapse of health care systems, governments adopt a strategy of social isolation. As a consequence all fitness clubs were officially closed from mid of March until June and from the beginning of November 2020. LifeFit Group had immediately set up a special task force lead by the CEO and initiated a broad set of actions to ease the adverse operating and financial impact, e.g.

- Installation of Covid-19 crisis management strategy including diagnosis, empowerment, execution, evolution and turnaround strategy
- Daily senior management update and decision call enabled us to move fast, effective and aligned across brands initiating a broad set of measures and initiatives to mitigate the economic impact while supporting staff and members
- Group Finance in close relationship with the brands has created a detailed driver based cash forecast model and continually assesses possible scenarios with three different cases each (upside, base case, downside)
- Learning and interaction from and with other Oaktree Capital Management portfolio companies
- Experienced legal advise to maximise liquidity, especially with regards to
 - o State related economic relief programs (employees put on zero or 50% hours ("Kurzarbeit"), postponement of various tax etc.)
 - Third party supplier reductions
 - withholding/deferral of rent payments (no legal grounds but assumed government program/regulation to commence soon)
- Paused or postponed capex initiatives including openings of new format studios















- Industry in general continues to bill for recurring membership dues (widely supported by German media (despite lack of legal foundations)) and early results are promising demonstrating members go along as reimbursement options have been made available
- Evaluate and request opportunities to participate in governmental support programs

During the lockdown periods LFG sent staff into short-time work to keep costs low until the first news of easing the lockdown would appear. The remaining teams focused on digitalization of customer related processes and to prepare the club portfolio for operating under restricted Corona conditions (comply with sophisticated hygiene standards and capacity limitations).

Until mid of June 2020 all LifeFit studios were re-opened again with limited members allowed per sqm. Online booking was mandatory in the beginning of the reopening phase, but government eased restrictions following infection numbers going down.

As a result of the second nation-wide lockdown, all clubs were closed again from 2nd of November 2020. LifeFit quickly responded with prepared measures (e.g. short-time work in all clubs, simplified compensation tools etc.) and the industry-wide cooperation accelerated. After a dozen of clubs (primary in Hessen) were able to reopen for some weeks in March/April 2021 before they had to close again, all of our studios are operating again since mid of June 2021, including the first Barry's in Germany / Frankfurt.

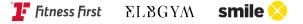
2.3 Business development / Financial performance of the period

The result of the second quarter 2020/2021 refers to the period from 1 February 2020 until 31 January 2021. In the absence of a comparable full prior year period (short financial year of Lifefit Group Midco in FY19 and FY20) and for a better understanding of the financial results of the whole group we present pro forma information considering the 12 months period from 1 May 2020 till 30 Apr 2021 and the business activities of all group companies regardless of the acquisition date.

LTM pro forma revenue of the group amounts to EUR 92.5m. LTM pro forma EBITDA of the group amounts to EUR 7.0. Considering IFRS 16 effects LTM pro forma EBITDA of the group amounts to EUR 30.9m.

Operational and financial KPIs where significantly impacted by the covid-19 crisis and related club closures from mid of March to mid of June and from Nov 20 onwards. Therefore Total LTM revenues in core business decreased by -23.1% compared to FY20 to EUR 92.0m. Total revenues have been impacted negatively by frozen memberships (~40% in the quarter), rejects and refunds as well as missing side revenues (e.g. PT income, F&B, aggregator income) during the lockdown and will decrease further in future due to missing members out of the lockdown and forthcoming compensations. Nevertheless the group kept to focus on membership dues showing significant improvement in joiner yield (LTM EUR 51.7 vs. 45.8 in FY19). After around nine months of club closures retention is still at above 65.0%, but assumed to decrease further in line with the second lockdown.

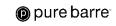
Adjusted EBITDA in core business decreased by 48.9% compared to FY20 from EUR 16.5m to EUR 8.4m. This is mainly driven by membership dues compensation and missing side revenues during and as result of the lockdowns as well as missing members afterwards. Initiated cost actions during the lockdown (esp. short-time work) were able to largely compensate revenue shortfall in the short term. LifeFit utilizes any governmental support package which would help to mitigate the revenue shortfall out of the closure periods. The EBITDA margin declined from 13.8% in FY20 to 9.2% in Apr 21 LTM.

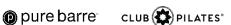












Net Cash Flow for Q2/FY21 was EUR -3.3m, which is primary characterised by offsetting IFRS15 effects in EBITDA and working capital re. the compensation of membership dues, EUR 1.2m capex measures (of which ~60% into expansion and 40% into existing portfolio) as well as EUR 0.8m exceptional & provisions (primary related to onerous lease and club closure costs following portfolio optimisation). The group shows a strong cash position at quarter end with more than EUR 13.9m cash at bank.

2.4 Ownership and funding

LifeFit Group MidCo GmbH is a wholly-owned subsidiary of LifeFit Group TopCo GmbH, the parent company of the Group and majority-owned by funds controlled by Oaktree Capital Management, L.P., a global alternative investment management firm with AUM in excess of EUR 100bn. Oaktree has more than 950 employees and offices in Los Angeles (HQ), New York, London, Paris, Frankfurt, Hong Kong, Beijing, Sydney, etc. Oaktree's European Principal group combines special situations investing with more traditional middle-market private equity. Oaktree has owned the global Fitness First operations since 2012. Since then Oaktree has successfully created two multi-brand fitness groups around Fitness First and Barry's Bootcamp: Fitness & Lifestyle Group (the leading multi-brand operator in Australia) and Evolution Wellness (Asia-Pacific's leading multi-brand fitness group). In addition to this, Fitness First UK was successfully repositioned and sold.

On 30 June 2019 Fitness First Germany GmbH, subsidiaries and affiliates (the "Company") were acquired by LifeFit Group MidCo GmbH ("LFM", collectively the "Group"). LFM restructured the Group's finances such that as at 26. July 2019, the Company issued Senior Secured Callable Floating Rate Bonds ("the bond") amounting to EUR 40 million for which LFM and certain subsidiaries are guarantors.

On 6 August 2019, the Group acquired smile X Group. The acquisition was financed through the funds raised from the issuance of the bond and was motivated by smile X's strong operational track record and excellent strategic fit for the Group and offers a complementary service offering and synergy potential in network efficiencies and better purchasing power. The acquisition of smile X will allow the Group to broaden its offering and differentiate itself even more from other middle-market players within the strongly growing value segment.

The Gym Society Germany GmbH ("Gym Society") is a joint venture between MidCo and The Gym Society International B.V. The concept of GymSociety is personalized consultancy for healthy life with a luxurious boutique environment with experienced trainers. The opening of the first studio in Germany is planned for mid-2020.

In November 2019 LifeFit Group and Xponential Fitness, the curator of eight outstanding boutique fitness brands, have announced the signing of a Master Franchise Agreement in order to set up selected boutique fitness concepts in Germany. Starting with Club Pilates and Pure Barre the first studios are set to debut in Germany by next summer. The agreement also includes the flexibility to introduce further brands in Germany.

Xponential Fitness is a thriving franchise organization offering diversified fitness concepts in eight verticals with over 1,325 studio locations open, for a total of more than 3,000 licenses sold, including open studios and international. Xponential's portfolio of brands includes Club Pilates, CycleBar, StretchLab, Row House, AKT, YogaSix, Pure Barre, and Stride, covering key industry verticals and focused on accelerating growth domestically and internationally.



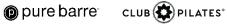












2.5 Significant events after reporting period

Since mid of June 2021 all of our studios are operating again, including the first Barry's in Germany / Frankfurt.

LifeFit received EUR 10.0m government funding out of the programme "Überbrückungshilfe III" in June 2021, which mitigates the impact resulting from the lockdown.

2.6 Outlook

The whole fitness industry was negatively affected by the Covid-19 outbreak. With having had the LifeFit studios closed again in the course of the second lockdown, the LFG expects further implications on future financial performance from a short/mid-term perspective. Member visitation and joiner volume started on a low level after the first closing period and increases to almost prior year levels in August and September 2020. By ensuring best-in-class hygiene standards we will comfort the members to work-out and come back to routine since clubs are reopen again from mid of June 2021 onwards. First week's key drivers make confident for a rapid operational rebound of the business. In the longterm LFG is confident that health and fitness will be even more focused in the society.

The negative financial impact of covid-19 will probably lead to a consolidation phase in the fitness industry with opportunities for growth via acquisitions. The vast experience in managing different brands in various segments combined with efficient and scalable central services qualifies LFG as a central future player in the German fitness industry.

Considering the latest increasing share of the "Delta" variant there is a risk of a future lockdown in the course of a potential fourth wave. Thus LFG continues to focus on resolute cash-flow management to ensure a high level of liquidity.



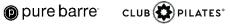












2.7 Other information

Audit

This report has not been subject to review by the Group's auditors.

Contact information

Martin Seibold **Wolfgang Cyriax** Jonathan Kreuter CEO **Director Controlling Director Finance**

martin.seibold@lifefit-group.com jonathan.kreuter@lifefit-group.com wolfgang.cyriax@lifefit-group.com

Financial calendar

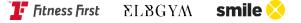
The quarterly interim unaudited report for Q3 FY2020/21 is planned to be published on 30 Sep 2021.

Assurance

The Board of Directors and CEO hereby confirm that this interim report for the second quarter 2020/2021 provides a true and fair overview of the performance of the Group's operations, financial position and earnings, and that it describes the significant risks and uncertainties to which the Parent Company and the companies included in the Group are exposed.

Frankfurt am Main, 30 June 2021

Martin Seibold Jonathan Kreuter Wolfgang Cyriax CEO and Member of the Board **Director Controlling Director Finance**



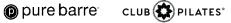












3 Condensed Consolidated Financial Statements

3.1 Condensed Consolidated Statement of Comprehensive Income

			2nd Quarter - unaudited -		1st Half Year - unaudited -			
in EUR k	Note	2020/2021	2019/2020	change	2020/2021	2019/2020	change	
Revenue	3.5.3.1	12.761	30.219	-17.458	32.208	62.931	-30.723	
Other operating income		2.295	44	2.251	2.556	377	2.179	
Cost of materials		245	1.203	-958	344	3.133	-2.789	
Personnel expenses	3.5.3.2	4.929	9.608	-4.679	9.739	20.470	-10.731	
Other operating expenses		6.200	10.028	-3.828	15.501	20.147	-4.646	
Amortisation and depreciation	3.5.3.4	9.018	10.398	-1.380	17.756	19.109	-1.353	
Operating profit		-5.336	-974	-4.362	-8.576	449	-9.025	
ncome from at-equity		26	0	26	-50	0	-50	
inance income		0	0	0	0	0	0	
Finance costs		3.706	3.758	-52	7.620	7.314	306	
Financial result	3.5.3.5	3.706	3.758	-52	7.620	7.314	306	
oss before taxes		-9.016	-4.732	-4.284	-16.246	-6.865	-9.381	
Income taxes		123	-6	129	235	-75	310	
Loss for the period		-8.893	-4.738	-4.155	-16.011	-6.940	-9.071	










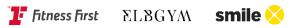






3.2 Condensed Consolidated Balance Sheet

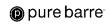
		- unaudited -	
in EUR k	Note	31.04.2021	31.10.2020
NON CURRENT ACCETS			
NON-CURRENT ASSETS	3.5.4.1	34.735	35.728
Intangible assets	3.5.4.1	39.533	45.366
Property, plant and equipment Right-of-use-assets	3.5.4.2	123.529	131.619
Non-current trade receivables	3.3.4.3	1.560	131.019
Investments / Joint venture		0	1
investments / John venture		199.356	212.714
CURRENT ASSETS		199.550	212.717
Inventories		887	742
Trade receivables		816	2.224
Receivables from affiliated companies		2.388	1.322
Current income tax assets		102	67
Other non-financial assets		5.575	6.584
Cash and cash equivalents	3.5.4.4	13.949	22.551
4		23.717	33.490
TOTAL ASSETS		223.073	246.204
EQUITY	3.5.4.5	-38.617	-22.606
NON- CURRENT LIABILITIES			
Financial liabilities	3.5.4.6	38.584	38.584
Shareholder debt	3.5.4.7	36.366	34.735
Other non-financial liabilities		0	728
Other financial liabilities		2.735	2.180
Other provisions		3.031	2.674
Lease liabilities	3.5.4.8	126.973	133.111
Deferred tax liabilities		209	515
		207.898	212.527
CURRENT LIABILITIES			
Financial liabilities	3.5.4.6	10.000	10.000
Trade payables	0.0.1.0	13.098	15.871
Other non-financial liabilities		3.531	3.925
Other financial liabilities		5.015	3.121
Payables to related parties		297	296
Other provisions		1.390	1.544
Lease liabilities	3.5.4.8	20.167	21.112
Income tax liabilities	3.3.4.0	294	
income tax nabilities		53.792	56.282
		55.192	30.202
TOTAL EQUITY AND LIABILITIES		223.073	246.204













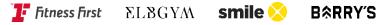
3.3 Condensed Consolidated Cash Flow Statement

in EUR k		2nd Quarter - unaudited -		1st Half Year - unaudited -			
	2020/2021	2019/2020	change	2020/2021	2019/2020	change	
Operating cash flow	3.019	10.433	-7.414	7.739	15.390	-7.651	
Investing cash flow	-1.238	-2.651	1.413	-5.224	-7.784	2.560	
Financing cash flow	-5.103	2.963	-8.066	-11.116	-4.187	-6.929	
Cash flow for the period	-3.322	10.745	-14.067	-8.601	3.419	-12.020	
Beginning cash	17.272	18.865		22.551	26.191		
Closing cash	13.949	29.610		13.950	29.610		

The cash flow from financing for the period 01.11.20 – 30.04.21 includes EUR 11,555k (prior period: EUR 7,037k) for lease payments.

3.4 Condensed Consolidated Statement of changes in Equity

	Equity attributa			
	Subscribed capital EUR k	Capital reserves EUR k	Other reserves EUR k	Consolidated equity EUR k
As of 42 March 2040 (formation)	25	0	0	25
As of 13 March 2019 (formation)	2ე			25
Contribution in kind		94.192		94.192
Loss for the year			-4.328	-4.328
Total conprehensive income/ loss	25	94.192	-4.328	89.889
Capital increase in connection with SmileX Grant of shareholder loans bearing interest		5.330		5.330
at a below-market rate First-time consolidation of FFG, Elbgym and Barry's Bootcamp (transaction under			5.024	5.024
common control)			-111.194	-111.194
As of 31 December 2019	25	99.522	-110.498	-10.951
Contribution in kind	1	-1		0
Loss for the year			-11.655	-11.655
Total conprehensive income/ loss	1	-1	-11.655	-11.655
As of 31 October 2020	26	99.521	-122.153	-22.606
Loss for the period			-16.011	-16.011
Total conprehensive income/ loss	0	0	-16.011	-16.011
As of 30 April 2021	26	99.521	-138.164	-38.617

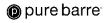















3.5 Explanatory Notes to the Condensed Consolidated Interim Financial Statements

3.5.1 General information

LifeFit Group MidCo GmbH (hereafter the "Company" or "MidCo") was incorporated on 13 March 2019 and organized under the laws of Germany as a "Gesellschaft mit beschränkter Haftung" for an unlimited period. It was acquired by LifeFit Group TopCo GmbH ("TopCo") on 31 May 2019 and was renamed LifeFit Group MidCo GmbH (previously INOS 10-016 GmbH). The parent of MidCo (100% share) is hence LifeFit Group TopCo GmbH, Munich, and the ultimate parent of the group is Fitness First Luxembourg S.C.A., which has its registered office in Luxembourg.

The registered office of the Company is established in Munich, the business address is Hanauer Landstraße 148a, 60314 Frankfurt am Main, and the commercial register number is HRB no. 248092 in Munich. The first financial year of the Company started on 1 November and ends on 31 October. The first financial year started on 13 March 2019 and ended on 31 December 2019.

These interim consolidated financial statements have been prepared in accordance with the currently applicable International Financial Reporting Standards ('IFRS') of the International Accounting Standards Board (IASB) and the interpretations of the International Financial Reporting Interpretations Committee (IFRIC); especially in accordance with IAS 34 (Interim Financial Reporting).

3.5.2 Basis of preparation and changes to the Group's accounting policies

3.5.2.1 Basis of preparation

These interim consolidated financial statements of MidCo and its subsidiaries (hereafter the "Group") have been prepared in accordance with the currently applicable International Financial Reporting Standards ("IFRS") and the interpretations of the International Financial Reporting Interpretations Committee ("IFRIC").

The Group financial statements have been prepared on the historical cost basis, except for derivative financial instruments, which have been measured at fair value. The consolidated financial statements are presented in euros and all values are rounded to the nearest thousand (EUR k) except where otherwise indicated.

3.5.2.2 Basis of consolidation and consolidated companies

The consolidated financial statements comprise the financial statements of the Group and its subsidiaries as at 30 April 2021 with comparative figures as at 30 April 2020 for the income statement and the cash flow statement and as at 31 October 2020 for the balance sheet. Subsidiaries are all entities over which the Group has control. Subsidiaries are consolidated from the date of acquisition, being the date on which the Group obtains control, and continue to be consolidated until the date when such control ceases. Control is achieved when the Group is exposed, or has rights, to variable returns from its involvement with the investee and has the ability to affect those returns through its power over the investee.

The financial statements of the subsidiaries are prepared for the same reporting period as the parent company, using consistent accounting policies. All intra-group balances, transactions, unrealized gains and losses resulting from intra-group transactions and dividends are eliminated in full.

The results of subsidiaries acquired or disposed of during the year are included in the consolidated statement of comprehensive income from the effective date of acquisition or up to the effective date of disposal, as appropriate. Where necessary, adjustments are made to the financial statements of subsidiaries to bring the accounting policies used into line with those used by the group.

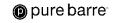














3.5.2.3 Going concern

After making enquiries, and in consideration of the foregoing, the Directors have a reasonable expectation that the Group has adequate resources to continue in operational existence for the foreseeable future. Accordingly, the group continues to adopt the going concern basis in preparing the quarterly financial statements.

Cash balances have been projected out until Nov 2022 and are expected to remain positive based on the current framework and the present knowledge on the covid-19 crisis.

3.5.3 Results for the year

3.5.3.1 Revenue

Revenue relates wholly to sales in Germany. In the following table, revenue is disaggregated by revenue type and by brand name:

in EUR k		2nd Quarter - unaudited -			1st Half Year - unaudited -	
Brand Name	2020/2021	2019/2020	change	2020/2021	2019/2020	change
Fitness First	10.314	26.631	-16.317	26.774	55.691	-28.917
SmileX	2.223	2.937	-714	4.704	5.960	-1.256
Elbgym	224	651	-427	730	1.280	-550
TOTAL	12.761	30.219	-17.458	32.208	62.931	-30.723

As in the prior period over 90% of revenue is attributable to membership fees, joining fees and fees for personal trainers. The remaining revenue is attributable to food and beverages as well as fitnessrelated products.

LFG experiences a small degree of seasonality. The majority of members join at the start of the calendar year, and joiner rates also increase after the summer break. Seasonality is generally positively driven by consumers' desire to improve their fitness at the start of the year and the start of new university and school terms, and is negatively driven by Christmas and summer holidays. Marketing expenditure is generally focused around peak joining periods.

According to IFRS 15 (Revenue from Contracts with Customers) the Group intends to use deferred revenue (liability account) for accumulation and release of revenues attributable to contribution-free periods. As a result, revenue actually recognized in all months of membership period (both in periods when a customer makes payments and in non-contributory periods) will be the same. Deferred revenue for April 2021 YTD amounts to EUR 5.9m and is classified under other non-financial liabilities.

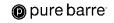















3.5.3.2 Personnel expenses

in EUR k		2nd Quarter - unaudited -			1st Half Year - unaudited -	
	2020/2021	2019/2020	change	2020/2021	2019/2020	change
Salaries and wages	4.038	7.975	-3.937	7.986	16.990	-9.004
Social security contributions	891	1.633	-742	1.753	3.480	-1.727
TOTAL	4.929	9.608	-4.679	9.739	20.470	-10.731

3.5.3.3 Amortization, depreciation and impairment charges of intangible assets, property, plant and equipment and right-of-use-assets

in EUR k	2nd Quarter - unaudited -				1st Half Year - unaudited -	
	2020/2021	2019/2020	change	2020/2021	2019/2020	change
Depreciation of property, plant and equipment	3.114	2.385	729	5.983	5.222	761
Amortisation of other intangible assets	568	595	-27	1.122	1.179	-57
Amortisation of right-of-use assets	5.336	5.318	18	10.651	10.608	43
Impairment charges	0	2.100	-2.100	0	2.100	-2.100
TOTAL	9.018	10.398	-1.380	17.756	19.109	-1.353

3.5.3.4 Finance costs

The table below shows the breakdown of finance costs:

in EUR k	2nd Quarter - unaudited -				1st Half Year - unaudited -	
	2020/2021	2019/2020	change	2020/2021	2019/2020	change
Interest expenses from leases (IFRS 16)	2.130	2.001	129	4.376	4.049	327
Interest expenses for shareholder loan	811	745	66	1.628	1.486	142
Coupon on bond	750	767	-17	1.517	1.534	-17
Other	15	245	-230	99	245	-146
TOTAL	3.706	3.758	-52	7.620	7.314	306

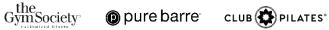














3.5.4 Balance Sheet

3.5.4.1 Intangible assets

The movement in intangible assets during the current fiscal period was as follows:

Cost	Goodwill EUR k	Customer bases and contracts/ brand name EUR k	Licenses, software and other EUR k	Total EUR k
as of 1 Novemer 2020	26.456	11.636	1.512	39.604
Additions Costs as of 30 April 2021	26.456	11. 636	129 1.641	39.733
Amortization and impairment losses				
as of 1 Novemer 2020	900	2.516	460	3.876
Additions during the period	0	1.006	116	1.122
Amortization and impairment losses as of 30 April 2021	900	3.522	576	4.998
Net carrying amounts 31 October 2020	25.556	9.120	1.052	35.728
Net carrying amounts 30 April 2021	25.556	8.114	1.065	34.735
















3.5.4.2 Property, plant and equipment

The movement in property, plant and equipment during the first quarter of the current fiscal year was as follows:

	Leasehold	Other equipment,	Prepayments and assets under	
	improvements	furniture and fixtures	construction	Total
	EUR k	EUR k	EUR k	EUR k
Cost				
as of 1 Novemer 2020	31.276	21.134	5.949	58.359
Additions	597	103	0	700
Disposals	-1.020	0	0	-1.020
Costs as of 31 January 2021	30.853	21.237	5.949	58.039
Amortization and impairment losses				
as of 1 Novemer 2020	8.146	4.847	0	12.993
Additions during the period	3.359	2.624	0	5.983
Disposals	-469	0	0	-469
Depreciation and impairment losses as of 30 April 2021	11.035	7.471	0	18.507
Net carrying amounts 31 October 2020	23.130	46 297	5.040	45.000
31 October 2020 Net carrying amounts	23.130	16.287	5.949	45.366
30 April 2021	19.818	13.766	5.949	39.532

3.5.4.3 Right-of-use- assets

We refer to section 3.5.4.8 Leases of the explanatory notes.

3.5.4.4 Cash and short-term deposits

The composition of cash and cash equivalents is as follows:

	As of 30 April 2021	As of 31 October 2020	
	EUR k	EUR k	
Cash in bank and on hand	13.948	22.551	
Cash in transit	1	0	
Total	13.949	22.551	
















3.5.4.5 Equity

See the presentation in the consolidated statement of equity for information on the development of total equity.

Subscribed capital

The fully paid in share capital is held in full by LifeFit Group TopCo GmbH, Munich, and in form of 26,416 single shares.

Capital reserves

On 30 April 2021, the capital reserve amounted to EUR 99,521k. There were no movements during the periods.

Group Reserves

The group reserves attributable to the owners of the parent amount to EUR -138,164k (31 October 2020: EUR -122,153k).


Total equity

In total, the consolidated equity of the group is negative. The equity position of the group has no legal impact. With EUR 70.4m the equity of LifeFit Group MidCo GmbH (German GAAP) is positive. If the shareholder debt of EUR 36.4m were classified as equity, the consolidated equity of the group would amount to EUR -2.3m.

Besides the accumulated losses until 30 April 2021 the negative consolidated equity of the group results from the difference of the purchase price of the acquisition of shares in Fitness First Germany GmbH, Elbgym GmbH and Barry's Bootcamp GmbH by LifeFit Group MidCo GmbH and Fitness First Germany GmbH's book value of net assets. The transaction had to be accounted for as a "transaction under common control" and no hidden reserves of Fitness First Germany GmbH, such as brand name, customer contracts or goodwill were considered. Had the transaction happened under third parties, the consolidated equity of the group would be substantially positive.

3.5.4.6 Borrowings

			As of 30 April 2021	As of 31 October 2020
	Interest rate	Maturity	EUR k	EUR k
Current interest-bearing loans and borrowings Lease liabilities	4.35%	2021 (py: 2020)	20.167	21.112
Revolving credit facility	3.0%	2021 (ру. 2020)	10.000	10.000
Total current interest-bearing loans	0.070	2021	10.000	10.000
and borrowings			30.167	31.112
Non-current interest-bearing loans and borrowings Lease liabilities	4.45% - 7.20%	2020 - 2032	126.973	133.111
Lease nabilities		2020 - 2032	120.973	133.111
Bond	7.5% + 3M EURIBOR Floor at 0% and prepayment option included	26 July 2023	37.960	37.960
Embedded derivative	in bond		624	624
Total non-current interest-bearing loans and borrowings			165,557	171.695
				1

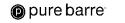














Revolving credit facility

On 7th February 2020, Lifefit Group Midco GmbH and Oldenburgische Landesbank Aktiengesellschaft entered into a super-senior revolving facility agreement that can be used for general corporate and working capital purposes including capital expenditure. The facility provides total commitments of EUR 10m and terminates on 26th July 2023 (in line with the Bond repayment date). LFG MidCo is obliged to pay interest of 3% margin over EURIBOR on any drawn amounts. In the second quarter of FY 19/20 EUR 10m were withdrawn.


Since management assumed that the existing financial covenants under the loan agreement with Oldenburgische Landesbank relating to a minimum EBITDA on a last-twelve-months basis would likely not be met in fiscal year 2021, it entered into discussions with the lenders early on and requested a waiver letter. As part of an amendment on 26 February 201, the originally agreed financial covenants in relation to testing were suspended until 31 October 2022 and replaced by a minimum cash covenant. This stipulates that the Company must show evidence of a permanent minimum level of cash. In addition to the existing fixed interest rate of 3.0% p.a., an additional PIK interest of 1.5% was agreed, which is due cumulatively as of 31 October 2022.

Bond

The bond (senior secured callable floating rate bond) has to be repaid fully as of 26 July 2023. The Group is obliged to pay the interest on a quarterly basis. The quarterly paid interest consists of a fixed margin of 7.50% p.a. and the 3M-EURIBOR applicable at the beginning of the interest periods. If the latter is below 0%, an interest rate floor takes effect, so that the floating part is determined with 0%.

The bonds are recognized on the balance sheet as a financial liability and subsequently measured at amortized cost. The option to designate a financial liability at fair value through profit or loss is not used.

In the host debt contract are embedded prepayment options, whose condition change over time. The Company separates the identified embedded derivatives. For the valuation of the options, the floating interest rate was not taken into account, as it is below 0% and therefore not applicable due to the interest rate floor. As of the closing date, the interest level is estimated to be below zero over the maturity of the bonds. Subsequently, the interest rate used for the valuation consists only of the margin of 7.5%. As the sum is negative, the embedded derivatives are recognized as a financial liability on the balance sheet and subsequently measured at fair value. Changes in the future are recognized on the income statement. The financial liability on 31 April 2021 amounts to EUR 0.6m.

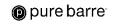














3.5.4.7 Shareholder debt

	As of 30 April 2021	As of 31 October 2020
	EUR k	EUR k
Principal Shareholder Loan (FFL to MidCo), nominal	23.548	23.548
Recognition in equity of the portion bearing	-3.415	-3.415
interest at a below-market rate	3.817	2.716
Accrued interest (effective interest method)	23.950	22.849
Principal Shareholder Loan (TopCo to MidCo)	10.000	10.000
Recognition in equity of the portion bearing	-1.419	-1.419
interest at a below-market rate	1.549	1.081
Accrued interest (effective interest method)	10.130	9.662
Principal Shareholder Loan (TopCo to MidCo)	1.332	1.332
Recognition in equity of the portion bearing	-188	-188
interest at a below-market rate	206	144
Accrued interest	1.350	1.288
Loan from FFGH to Barrry's Bootcamp	936	936
Total	36.366	34.735

Effective 30 June 2019 Fitness First Luxembourg S.C.A., Luxemburg granted MidCo a subordinated loan in the amount of EUR 23,548k. The loan has a term until the expiry of 31 January 2024. The loan is repayable at the end of its term. Repayments and/or interest payments before the end of the term are not permitted. The loan bears interest at a rate of 7% p.a. interest is payable retroactively at the end of the term with the repayment of the loan. The interest itself does not create additional interest.

In addition, effective 27 July 2019 TopCo granted MidCo a further subordinated loan in the amount of EUR 10,000k. The loan has a term until the expiry of 31 January 2024. The loan is repayable at the end of its term. Repayments and/or interest payments before the end of the term are not permitted. The loan bears interest at a rate of 7% p.a. Interest is payable retroactively in full at the end of the term with the repayment of the loan. The interest itself does not create additional interest.

Effective 6 August 2019 TopCo granted MidCo a further subordinated loan in the amount of EUR 1,332k. This loan was settled through an assignment of the vendor loan by the Smile X shareholders. The loan has a term until the expiry of 31 January 2024. The loan is repayable at the end of its term. Repayments and/or interest payments before the end of the term are not permitted. The loan bears interest at a rate of 7% p.a. Interest is payable retroactively in full at the end of the term with the repayment of the loan. The interest itself does not create additional interest.

The above-mentioned loans constitute loans that were granted due to the shareholder relationship. This has the following effects on the statement of financial position and the statement of comprehensive income:


For accounting purposes, the loans are split into a loan granted on regular terms and a shareholder contribution. The present value of the interest benefit is transferred to the capital reserves. These differences are subsequently charged to the financial result using the effective interest method over the term of the loans (until 31 January 2024). As of inception date the market interest rate was













determined at 9.83% which was used for discounting purposes and now reflects the EIR. The difference between nominal amount and present value calculated in an amount of EUR 5,024k has been recorded in equity as contribution.

The lender steps back with all its claims against the borrower under and in connection with the shareholder loan, in particular with its claims for repayment and interest payments and its other accessory claims (the "Subordinated Claims"), behind all claims under the "Senior Secured Callable Bond".

3.5.4.8 Leases

Regarding the reported period the company applies IFRS 16 Leases. IFRS 16 Leases supersedes IAS 17 Leases, IFRIC 4 Determining whether an Arrangement contains a Lease, SIC 15 Operating Leases-Incentives and SIC 27 Evaluating the Substance of Transactions Involving the Legal form of a Lease. The standard sets out the principles for the recognition, measurement, presentation and disclosure of leases and requires lessees to recognize most leases on the balance sheet.

The Group assesses at contract inception whether a contract is, or contains, a lease. That is, if the contract conveys the right to control the use of an identified asset for a period of time in exchange for consideration. The Group has lease contracts for various items of buildings (studios, offices, and warehouses), vehicles and fitness equipment. Leases of buildings generally have a non-cancelable lease term of 15 to 20 years, while vehicle and machinery leases have a lease term of 3 to 5 years.

Lease accounting

The Group applies a single recognition and measurement approach for all leases, except for short-term leases and leases of low-value assets (details further discussed below). The Group recognizes lease liabilities to make lease payments and right-of-use assets representing the right to use the underlying assets.

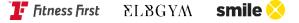
i) Right-of-use assets

The Group recognizes right-of-use assets at the commencement date of the lease (i.e., the date the underlying asset is available for use). Right-of-use assets are measured at cost, less any accumulated depreciation and impairment losses, and adjusted for any remeasurement of lease liabilities. The cost of right-of-use assets includes the amount of lease liabilities recognized, initial direct costs incurred, and lease payments made at or before the commencement date less any lease incentives received. Right-of-use assets are depreciated on a straight-line basis over the shorter of the lease term and the estimated useful lives of the assets.

If ownership of the leased asset transfers to the Group at the end of the lease term or the cost reflects the exercise of a purchase option, depreciation is calculated using the estimated useful life of the asset. The right-of-use assets are also subject to impairment. Refer to the accounting policies in section(s) Impairment of non-financial assets.

ii) Lease liabilities

At the commencement date of the lease, the Group recognizes lease liabilities measured at the present value of lease payments to be made over the lease term. The lease payments include fixed payments (including in-substance fixed payments) less any lease incentives receivable, variable lease payments that depend on an index or a rate, and amounts expected to be paid under residual value guarantees.

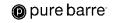














The lease payments also include the exercise price of a purchase option reasonably certain to be exercised by the Group and payments of penalties for terminating the lease, if the lease term reflects the Group exercising the option to terminate. Variable lease payments that do not depend on an index or a rate are recognized as expenses (unless they are incurred to produce inventories) in the period in which the event or condition that triggers the payment occurs.

In calculating the present value of lease payments, the Group uses its incremental borrowing rate at the lease commencement date because the interest rate implicit in the lease is not readily determinable. After the commencement date, the amount of lease liabilities is increased to reflect the accretion of interest and reduced for the lease payments made. In addition, the carrying amount of lease liabilities is remeasured if there is a modification, a change in the lease term, a change in the lease payments (e.g., changes to future payments resulting from a change in an index or rate used to determine such lease payments) or a change in the assessment of an option to purchase the underlying asset.

iii) Short-term leases and leases of low-value assets

The Group applies the short-term lease recognition exemption to its short-term leases (i.e., those leases that have a lease term of 12 months or less from the commencement date and do not contain a purchase option). It also applies the lease of low-value assets recognition exemption to leases that are considered to be low value. The recognition exemption for leases of low value assets is adopted on a lease-by-lease basis.

Lease payments on short- term leases and leases of low-value assets are recognized as expense on a straight-line basis over the lease term.

iv) Non-lease components

Contracts often combine different kinds of obligations of the supplier, which might be a combination of lease components or a combination of lease and non-lease components. For a contract that contains a lease component and additional lease and non-lease components, such as the lease of an asset and the provision of a maintenance service, the Group has decided that the components do not need to be separated, except for Building Lease contracts. No service related components have to be included in the calculation of the Lease liability for the asset class of Buildings.

v) Estimating the incremental borrowing rate

The Group cannot readily determine the interest rate implicit in the lease, therefore, it uses its incremental borrowing rate (IBR) to measure lease liabilities. The IBR is the rate of interest that the Group would have to pay to borrow over a similar term, and with a similar security, the funds necessary to obtain an asset of a similar value to the right-of-use asset in a similar economic environment. The IBR therefore reflects what the Group 'would have to pay', which requires estimation when no observable rates are available (such as for subsidiaries that do not enter into financing transactions) or when they need to be adjusted to reflect the terms and conditions of the lease (for example, when leases are not in the subsidiary's functional currency). The Group estimates the IBR using observable inputs (such as market interest rates) when available and is required to make certain entity-specific estimates (such as the subsidiary's stand-alone credit rating).



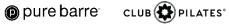












vi) Significant judgement in determining the lease term of contracts with renewal options

The Group determines the lease term as the non-cancellable term of the lease, together with any periods covered by an option to extend the lease if it is reasonably certain to be exercised, or any periods covered by an option to terminate the lease, if it is reasonably certain not to be exercised.

The Group has the option, under some of its building leases, to lease the assets for additional terms of five years (sometimes, several 5 year extension options exist). The Group applies judgement in evaluating whether it is reasonably certain to exercise the option to renew. That is, it considers all relevant factors that create an economic incentive for it to exercise the renewal. After the commencement date, the Group reassesses the lease term if there is a significant event or change in circumstances that is within its control and affects its ability to exercise (or not to exercise) the option to renew (e.g., a change in business strategy).

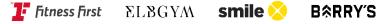
The Group assessed the renewal period for leases of buildings within the next five years according to the profitability and significance stated in their business plan. The renewal options for leases of fitness equipment and vehicles were not included as part of the lease term because the Group has a policy of leasing vehicles for not more than five years and hence not exercising any renewal options.

Impact on Financials

Before the acquisition of 100% of the shares of FFG, Bootcamp and Elbgym on 30 June 2019 LifeFit Group MidCo GmbH did not own significant lease contracts.

Set out below are the carrying amounts of right-of-use assets recognized and the movements during the period:

		Other equipment,	
	Leasehold	furniture and	
	improvements	fixtures	Total
	EUR k	EUR k	EUR k
As of 31 December 2019	113.840	5.034	118.874
Additions	30.892	900	31.792
Amortization expense	-17.249	-1.798	-19.047
As of 31 October 2020	127.483	4.136	131.619
Additions	2.311	250	2.561
Amortization expense	-9.649	-1.002	-10.651
As of 30 April 2021	120.145	3.384	123.529

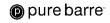















Lease Liability of leased assets per asset class, as follows:

	As of 30 April 2021 EUR k	As of 31 October 2020 EUR k
Leasehold improvements	143.230	149.837
Other equipment, furniture and fixtures	3.910	4.386
	147.140	154.223
Maturity of lease liabilities	As of 30 April 2021	As of 31 October 2020
Current (within one year)	20.167	21.112
Non-current (more than one year)	126.973	133.111

The lease liability at the date of initial recognition was calculated using an average IBR of 5,90%.

The main part of the difference between the carrying amount of right-of-use assets and the lease liability results from deferred rent-free periods, landlord contributions and impairments which are included in the business acquired.

The Group had total cash outflows for leases of EUR 11,555k for the period from 01.11.2020 until 30.04.2021 (01.11.2019 until 30.04.2020 EUR 7,037k). The deviation mainly results from deferred payments in the second quarter of the prior period.

Leases not yet commenced

The Group had not signed any new lease contracts but extended lease contracts which will lead to a future cash outflow of approx. EUR 5m.

Extension options

The Group has several lease contracts that include extension options. These options are negotiated by management to provide flexibility in managing the leased-asset portfolio and align with the Group's business needs. Management exercises significant judgement in determining whether these extension options are reasonably certain to be exercised.

Set out below are the undiscounted potential future rental payments relating to periods following the exercise date of extension options that are not included in the lease term:

	Within five years	More than five
		years
Extension options expected not to be exercised	24.000	132.000

As of 30 April 2021 deferred taxes contain deferred tax assets amounting to EUR 46,9m resulting from lease liabilities as well as deferred tax liabilities amounting to EUR 39,4m resulting from right-of-use assets.

3.5.5 Financial risk management objectives and policies

Regarding the risk factors, both general risks pertaining to the Group's business operations and material risks relating to the Bonds as financial instruments, we refer to our descriptions in the audited management report, which is part of the consolidated financial statements as at 31 October 2020.













